2 HP Model 200



MSS

ARSS-2

Optional Line Disconnect (LD) available on MSS, MRSS, & ARSS

MRSS

ARSS



FOOD WASTE DISPOSER SPECIFICATIONS

CORROSION RESISTANT BODY

Permanent molded from heat treated aluminum alloy.

TEFLON LIP WATER SEAL

Protects the motor from damage by water.

TAPERED ROLLER BEARING

Provides longer motor life, quiet operation and shock absorbing.

WATER COOLED MOTOR

Provides maximum efficiency and longer life.

QUIET OPERATION

Extra thick rubber mounting adaptor and drain outlet isolates sound and eliminates vibration.

Cone Assembly TABLE CUT-OUT: 12" CONE - 12 7/8" ALL PIPING 1/2' 15" CONE - 15 7/8" 18" CONE - 18 7/8" OPTIONAL VACUUM CONE COVER BREAKER SOLENOID VALVE W/ 1/2" FIXED WATER NOZZLE FLOW CONTROL SCRAP RING DISPOSER CONTROL FOOD WASTE 00 DISPOSER SALVAJOR 2" DRAIN NOTE: INSTALL PER ALL APPLICABLE CODES

FULL L	OAD AN	IPS
115 Volts	1 Phase	24 Amps
208 Volts	1 Phase	12.1 Amps
230 Volts	1 Phase	12.0 Amps
208 Volts	3 Phase	6.6 Amps
230 Volts	3 Phase	6.0 Amps
460 Volts	3 Phase	3.0 Amps

♦ SPECIFY EXACT OPERATING VOLTAGE ◆

Salvajor Model 200

Food Waste Disposer 2 HP – 1 Phase & 3 Phase

S D Е N D D S S Т Α L Α I Μ Ε Ν Ο Ν

SPECIFICATIONS:

MOUNTING – Rubber adaptor above grind chamber and rubber drain outlet isolates sound and eliminates vibration. No metal to metal contact.

EXTERIOR HOUSING - Permanent molded from heat treated, corrosion resistant aluminum alloy then computer machined to a smooth polished finish. Paint free.

SHREDDER – 8 inch diameter, machined high strength, wear resistant hardened carbide alloy.

ROTOR – 8 inch diameter with 4 cutter bars, machined high strength, wear resistant hardened carbide alloy.

MOTOR – 2 HP totally enclosed. Water cooled for efficiency and longer life. Built-in manual reset thermal overload protection. Available in 208 volts or 115/230 volts, 60 cycle, 1 phase and 208-230/460 volts, 60 cycle, 3 phase.

BEARINGS – Tapered roller (top) Sealed ball (bottom)

SEAL – Teflon Lip Water Seal.

WATER REQUIREMENT - 5 gallons of cold water per minute.

WASTE OUTLET – Rubber drain accepts 2" piping.

DUAL DIRECTION GRINDING – Designed to operate in either direction. Direction of rotation can be controlled when installed with automatic reversing controls. Reversing rotation can double cutting teeth life.

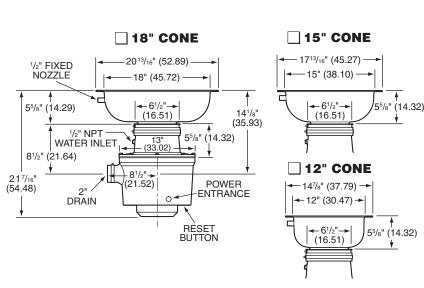
LEG SUPPORT (Optional) – Single leg, adjustable.

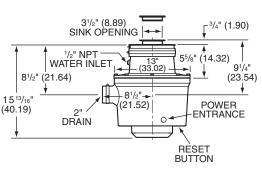
ASSEMBLIES: (See Specification Sheet)

CA - Cone Assembly with 12", 15" or 18" Cone SA – Sink Assembly with 3¹/₂" or 6¹/₂" Sink Collar

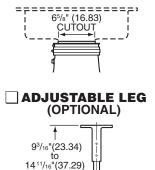
DISPOSER CONTROLS: (See Specification Sheet)

MSS: (Non Reversing) MRSS: (Manual Reversing) ARSS-2: (Automatic Reversing) ARSS: (Automatic Reversing with Water Saver)





6¹/₂" SINK MOUNT



NOTE: Dimensions in parenthesis are in centimeters (Specifications subject to change without notice) Current specification details may be found online at www.salvajor.com

SAMPLE SPECIFICATION					
200-C	A-18	ARSS	(230/60/3)		
Model	Cone Size	Disposer Control	Electrical		
	embly CIFY EXA	CT OPERATING	Specs.		





The Salvajor Company 4530 East 75th Terrace Kansas City, Missouri 64132-2081, USA 1-800-SALVAJOR (816) 363-1030 Email: sales@salvajor.com www.salvajor.com

FAX: 1-800-832-9373 service@salvajor.com Manufacturers of Commercial Food Waste Disposing Systems since 1944